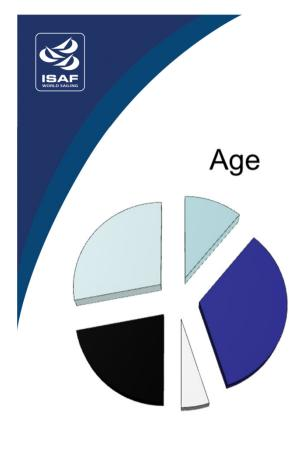




2014 Statistics Overview



#### Technical Course for Coaches Singapore - Level 3 03 – 09 March 2014

□ 18 - 24

**25 - 34** 

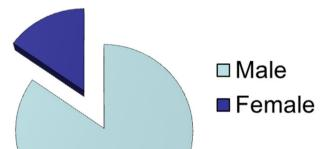
□ 35 - 44

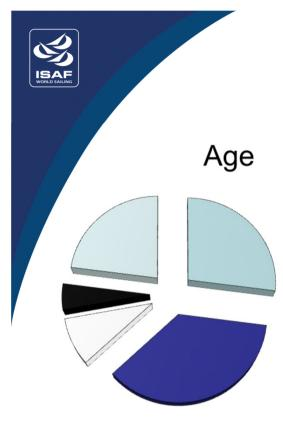
**45 - 54** 

□55+

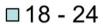
Summary	Number	%
Total number	18	
Male	15	83%
Female	3	17%

#### Gender





#### Technical Course for Coaches Egypt - Level 1 24 – 29 March 2014



**25 - 34** 

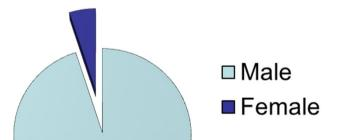
□ 35 - 44


**45 - 54** 

□55+

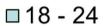
Summary	Number	%
Total number	18	
Male	17	95%
Female	1	5%

Gender





# Technical Course for Coaches Latvia - Level 1 11 – 17 May 2014



**25 - 34** 


□ 35 - 44

**45 - 54** 

□55+


Summary	Number	%
Total number	16	
Male	12	75%
Female	4	25%

#### Gender





# Technical Course for Coaches Seychelles - Level 1 29 June - 6 July



**25 - 34** 

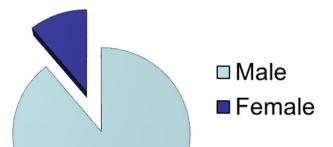
□ 35 - 44

**45 - 54** 

□55+


Summary	Number	%
Total number	9	
Male	8	89%
Female	1	11%

#### Gender





#### Technical Course for Coaches Sri Lanka - Level 2 11 – 16 August 2014



**25 - 34** 

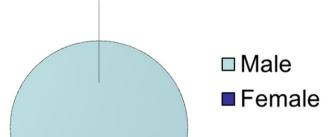
□ 35 - 44

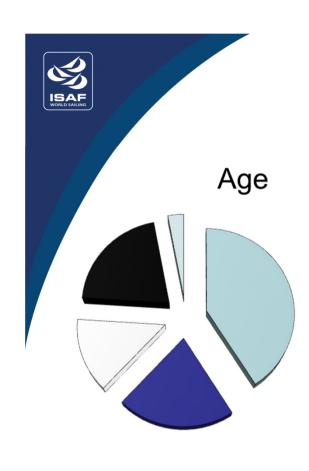
**45 - 54** 

□55+


Summary	Number	%
Total number	13	
Male	13	100%
Female	0	0%

Gender





# Technical Course for Coaches Colombia - Level 1/2 25 – 29 August 2014



**25 - 34** 

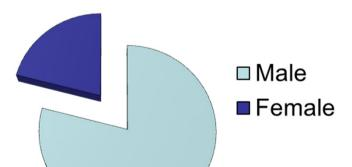
□ 35 - 44

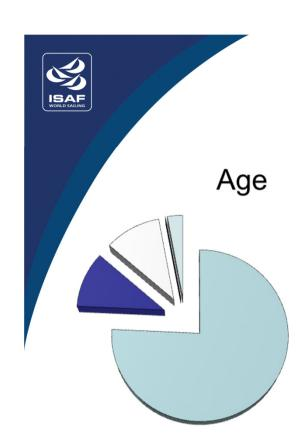
**45 - 54** 

□55+


Summary	Number	%
Total number	29	
Male	23	79%
Female	6	21%

Gender





# Technical Course for Coaches Fiji - Level 2 25 – 31 August 2014



**25 - 34** 

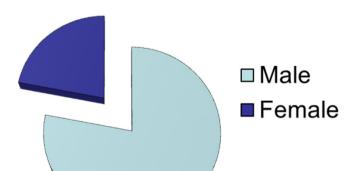
□ 35 - 44

**45 - 54** 

□55+

Summary	Number	%
Total number	9	
Male	7	78%
Female	2	22%

Gender





# Technical Course for Coaches Hungary - Level 1 30 September – 04 October 2014

□ 18 - 24

**25 - 34** 

□ 35 - 44

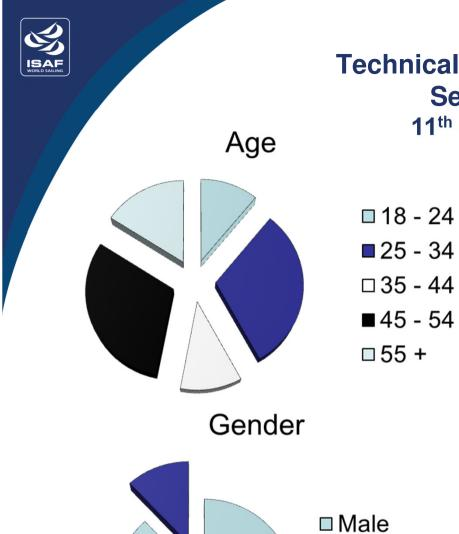
**45 - 54** 

□55+

Summary	Number	%
Total number	9	
Male	7	78%
Female	2	22%

#### Gender

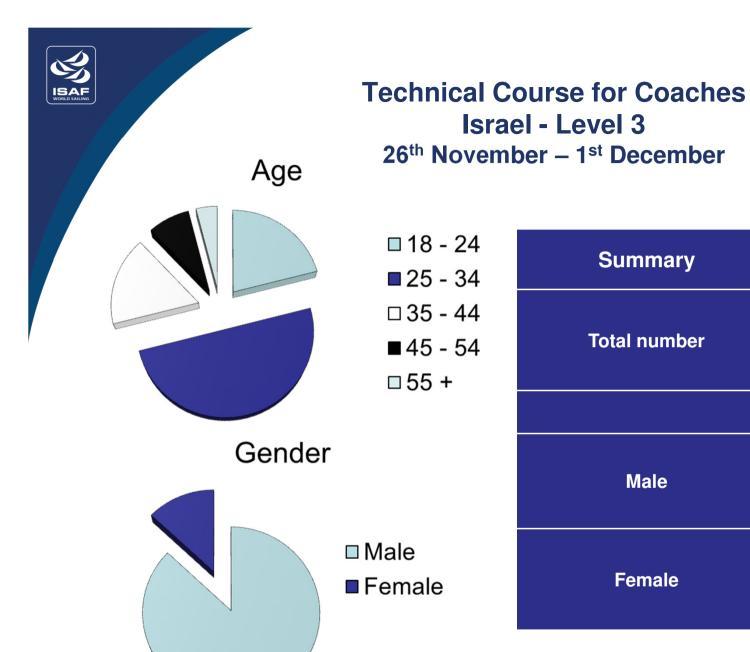




■ Female

#### Technical Course for Coaches Serbia - Level 3 11<sup>th</sup> - 16<sup>th</sup> November

Summary	Number	%
Total number	26	
Male	23	88%
Female	3	12%

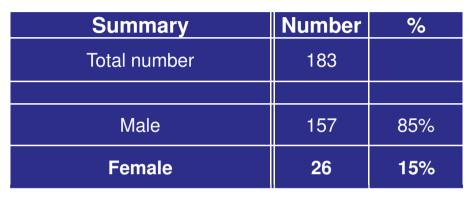


Summary	Number	%
Total number	24	
Male	21	87%
Female	3	12%

# Age

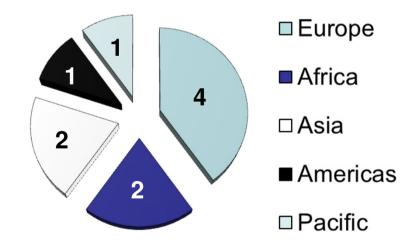
# Technical Course for Coaches 2014 Overview

**Total Courses delivered to date: 10** 

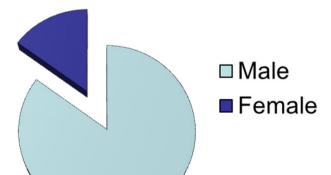


□ 18 - 24 ■ 25 - 34 □ 35 - 44 ■ 45 - 54 □ 55 +

# Regional Representation



Gender





# 2014 ISAF Training Scholarship 01 September – 24 October

